### resideo



**SUBMITTAL SHEET** 

### Magnetic Hydraulic Separator

### **HYDROSEP-1XX**

# Job Name Engineer Mechanical Contractor Contractor's P.O. No. Representative

Model(s)			
	Qty.	Notes	
Approval			
Service			
Tag No.			

#### **APPLICATION**

**Notes** 

In modern hydronic installations, the HYDROSEP-1 magnetic hydraulic separator performs the following functions:

- Hydraulic separator: Makes connected hydraulic circuits independent, preventing any flow influence between circulators installed in series and balancing the difference of flows through the circuits, all according to the characteristics of their corresponding circulator.
- Dirt separator: Separates and eliminates any debris inside the circuits thanks to the combined action of a magnet and a metallic mesh surface which allow for the separation to take place. The impurities can subsequently be removed by the discharge valve.
- Deaerator: Separates and eliminates the air inside the circuits through the air vent placed on the separator's upper connection. The hydraulic separators are equipped with insulation to minimize thermal loss.

### OPERATING SPECIFICATIONS (UNION VERSION)

Temperature Range: 32-230 °F (0-110 °C) Max. Working Pressure: 145 psi. (10 bar)

Max. Pressure of Air Vent Operation: 102 psi. (7 bar)
Fluids Used: Water, glycol-based solution (max. 50% glycol

concentration)

Separator Connections: See Table 2.

Air Vent Valve Connection: 1/2 in. ISO228

Drain Tap Connections: 3/4 GHT and threaded cap

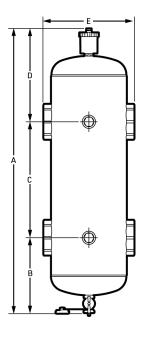
Additional Frontal Connections: 1/2 in. ISO228

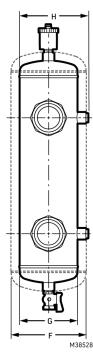
Table 1. Dimensions for Union Versions (in Inches).

Model Number	Size	Α	В	С	D	E	F	G	Н
HYDROSEP-102-U/U	1 in.	21.5	5.6	8.7	7.3	5.8	4.6	3	4
HYDROSEP-103-U/U	1-1/4 in.	23.3	6	9.4	7.8	6.5	5.1	3.5	4.5
HYDROSEP-104-U/U	1-1/2 in.	25.3	6.6	10.2	8.4	7.7	6.1	4.5	5.5
HYDROSEP-105-U/U	2 in.	27	7.1	11	8.9	8.7	7.1	5.5	6.5

Table 2. Required Adapters (Union Versions).

Model Number*	Description
HS-NPT-102/U	1 in. Union NPT Threaded Adapter, 2 NPT Fittings
HS-NPT-103/U	1-1/4 in. Union NPT Threaded Adapter, 2 NPT Fittings
HS-NPT-104/U	1-1/2 in. Union NPT Threaded Adapter, 2 NPT Fittings
HS-NPT-105/U	2 in. Union NPT Threaded Adapter, 2 NPT Fittings
HS-PRESS-102/U	1 in. Union Press Adapter, 2 Press Fittings**
HS-PRESS-103/U	1-1/4 in. Union Press Adapter, 2 Press Fittings
HS-PRESS-104/U	1-1/2 in. Union Press Adapter, 2 Press Fittings
HS-PRESS-105/U	2 in. Union Press Adapter, 2 Press Fittings
HS-SWEAT-102/U	1 in. Union Sweat Adapter, 2 Sweat Fittings
HS-SWEAT-103/U	1-1/4 in. Union Sweat Adapter, 2 Sweat Fittings
HS-SWEAT-104/U	1-1/2 in. Union Sweat Adapter, 2 Sweat Fittings
HS-SWEAT-105/U	2 in. Union Sweat Adapter, 2 Sweat Fittings





A

Note: Product/accessories/parts are to be used for closed heating systems only.



<sup>\*</sup> Each vessel requires 4 union fittings.

<sup>\*\*</sup> When 1 inch HS-PRESS-102/U press adapters are required, a HYDROSEP-103-U/U 1-1/4 inch vessel must be used to accommodate unions.

#### **MATERIALS**

#### **Union Version**

Separator Body: FE360 varnished steel

**Automatic Air Vent Valve:** 

Body and Cap: ASTM B124 UNS C37700 (CW617N EN 12165) brass

O-Ring: EPDM Shutter Spring: Inox Internal Float: PP-H

**Connection Fitting Adapters:** 

Body: ASTM B124 UNS C37700 (CW617N EN 12165) brass

Gaskets: PTFE

Plug:

Body: ASTM UNS C38500 (CW614N EN 12164) brass

Gasket: EPDM

Drain Tap: ASTM B124 UNS C37700 (CW617N EN 12165) brass

Insulation:

Shell: open cell PE foam with embossed aluminum lining

Thickness: 0.78 in. (20 mm)
Density: 0.001 lb/in³ (30 kg/m³)
Thermal Conductivity: 0.038 W/m K
Fire reaction (DIN 4102): Class B2

Magnet: AlNiCo (AlNiCo magnet provides higher operating

temperature and does not corrode.)

### **Flanged Version**

Separator Body: FE360 varnished steel

**Automatic Air Vent Valve:** 

Body and Cap: ASTM B124 UNS C37700 (CW617N EN 12165) brass

O-Ring: EPDM Shutter Spring: Inox Internal Float: TPX

Drain Ball Valve: ASTM B124 UNS C37700 (CW617N EN 12165)

brass Insulation:

Shell: Polypropylene Thickness: 0.78 in. (20 mm) Density: 0.001 lb/in<sup>3</sup> (30 kg/m<sup>3</sup>) Thermal Conductivity: 0.039 W/m K Fire Reaction (DIN 4102): Class B2

Magnet: AlNiCo (AlNiCo magnet provides higher operating

temperature and does not corrode.)

Table 3. Dimensions for Flanged Hydraulic Separator (in Inches).

Model Number	Size	A	В	С	D	E	F
HYDROSEP-105-F/U	2 in.	36.5	12	11	13.5	13	7.1
HYDROSEP-106-F/U	2-1/2 in.	41.2	12.8	14.2	14.2	14.1	8.3
HYDROSEP-107-F/U	3 in.	47.5	14.4	17.3	15.8	17.7	10.2
HYDROSEP-108-F/U	4 in.	52	15.4	19.7	17	19.7	12.4
HYDROSEP-109-F/U	5 in.	58.3	15.7	23.6	19	21.7	14.4
HYDROSEP-110-F/U	6 in.	66.1	17.7	27.6	20.9	23.6	15.6

Table 4. Replacement Parts.

Model Number	Description
HS-VENTFLANGED/U	Replacement vent for flanged hydraulic separator.
HS-VENTUNION/U	Replacement vent for union hydraulic separator.

Table 5.

Model Number	Version	Connections	Max. Flow Rate GPM (m³/h)	Weight lbs (kg)	Volume gal (l)	
HYDROSEP-102-U/U		1 in.	11 (2.5)	5.95 (2.7)	0.39 (1.5)	
HYDROSEP-103-U/U	Union	1-1/4 in.	17.6 (4)	8.15 (3.7)	0.66 (2.5)	
HYDROSEP-104-U/U	Ollion	1-1/2 in.	26.41(6)	12.56 (5.7)	1.18 (4.5)	
HYDROSEP-105-U/U		2 in.	39.62 (9)	15.87 (7.2)	1.9 (7.2)	
HYDROSEP-105-F/U		2 in.	46.23 (10.5)	41.88 (19)	2.64 (10)	
HYDROSEP-106-F/U		2-1/2 in.	77 (17.5)	55.11 (25)	4.49 (17)	
HYDROSEP-107-F/U	Flanged	3 in.	110 (25)	79.36 (36)	9.51 (36)	
HYDROSEP-108-F/U	rialigeu	4 in.	184.92 (42)	105.8 (48)	17.43 (66)	
HYDROSEP-109-F/U		5 in.	286.18 (65)	160.9 (73)	27.73 (105)	
HYDROSEP-110-F/U		6 in.	418.27 (95)	213.84 (97)	28.79 (109)	

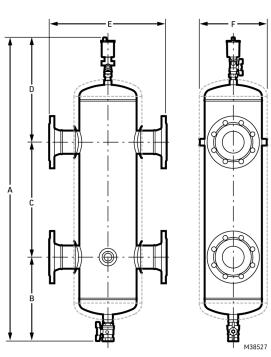
## OPERATING SPECIFICATIONS (FLANGED VERSION)

Temperature Range: 32-266 °F (0-130 °C) Max. Working Pressure: 145 psi. (10 bar)

Max. Pressure of Air Vent Operation: 72 psi. (5 bar)
Fluids Used: Water, glycol-based solution (max. 50% glycol

concentration)

Separator Connections: ASME 150 lb flange Air Vent Valve Connection: 1/2 in. ISO228 Discharge Valve Connection: 1 in.



By using this Resideo literature, you agree that Resideo will have no liability for any damages arising out of your use or modification to, the literature. You will defend and indemnify Resideo, its affiliates and subsidiaries, from and against any liability, cost, or damages, including attorneys' fees, arising out of, or resulting from, any modification to the literature by you.



Resideo Technologies, Inc. 1985 Douglas Drive North, Golden Valley, MN 55422 1-800-468-1502 33-00542--02 M.S. Rev. 12-20 | Printed in United States